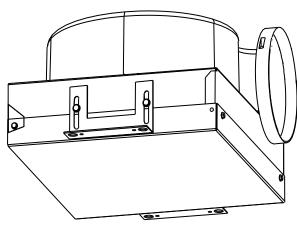
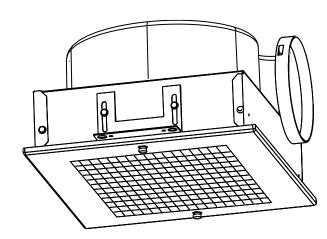


Gemini

Ceiling and Cabinet Fans

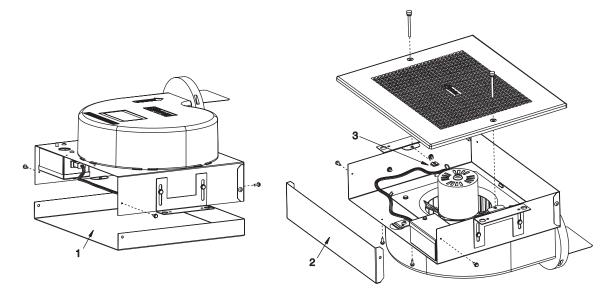
Inline to Ceiling Conversion Kit





Before

After



Gemini 100 Inline to Ceiling Conversion

The Gemini 100 series can be field converted from inline to ceiling by following these steps:

- a. Remove and discard the Inline Cover Panel #1, see illustration.
- b. Install the Inlet Box End Plate #2 with the same sheet metal screws.
- c. Install grill screw clips #3, as shown, 2 typical.

Note: Conversion should be done before installing fan in ductwork.

Quantity	Inline to Ceiling Conversion Kit Parts List
	Description
1	Inlet Box End Plate
2	Grill Screw Clips
2	Grill Screws
1	Grill